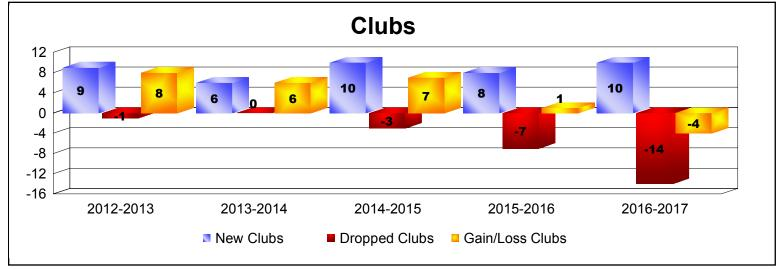
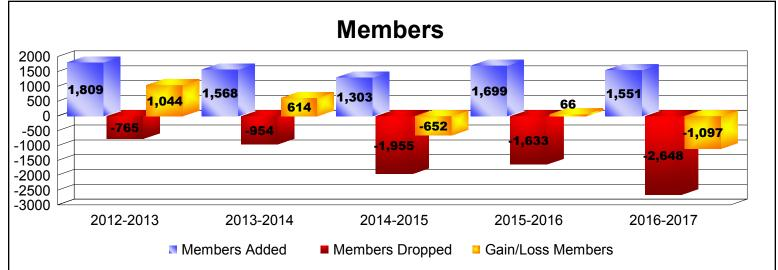
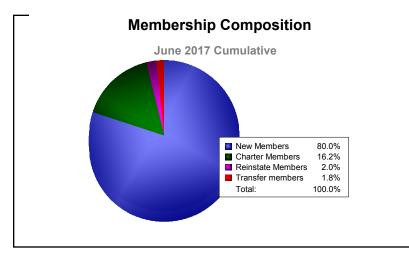
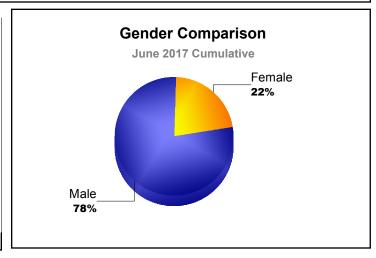
District 324A1 As of June 2017 Cumulative

Year	New Clubs	Dropped Clubs	Gain/ Loss Clubs	New Members	Charter Members	Reinstate Members	Transfer Members	Total Member Added	Total Members Dropped	Gain/ Loss Members
2012-2013	9	-1	8	1485	251	67	6	1809	-765	1044
2013-2014	6	0	6	1362	165	18	23	1568	-954	614
2014-2015	10	-3	7	937	290	52	24	1303	-1955	-652
2015-2016	8	-7	1	1329	298	55	17	1699	-1633	66
2016-2017	10	-14	-4	1241	251	31	28	1551	-2648	-1097
Average	9	-5	4	1271	251	45	20	1586	-1591	-5









MBR0065 Page 1 of 1 7/21/2017 12:50:24PM